# OLD MUTUAL Financial Network Daily Unit and Fund Performance Values Wireframes

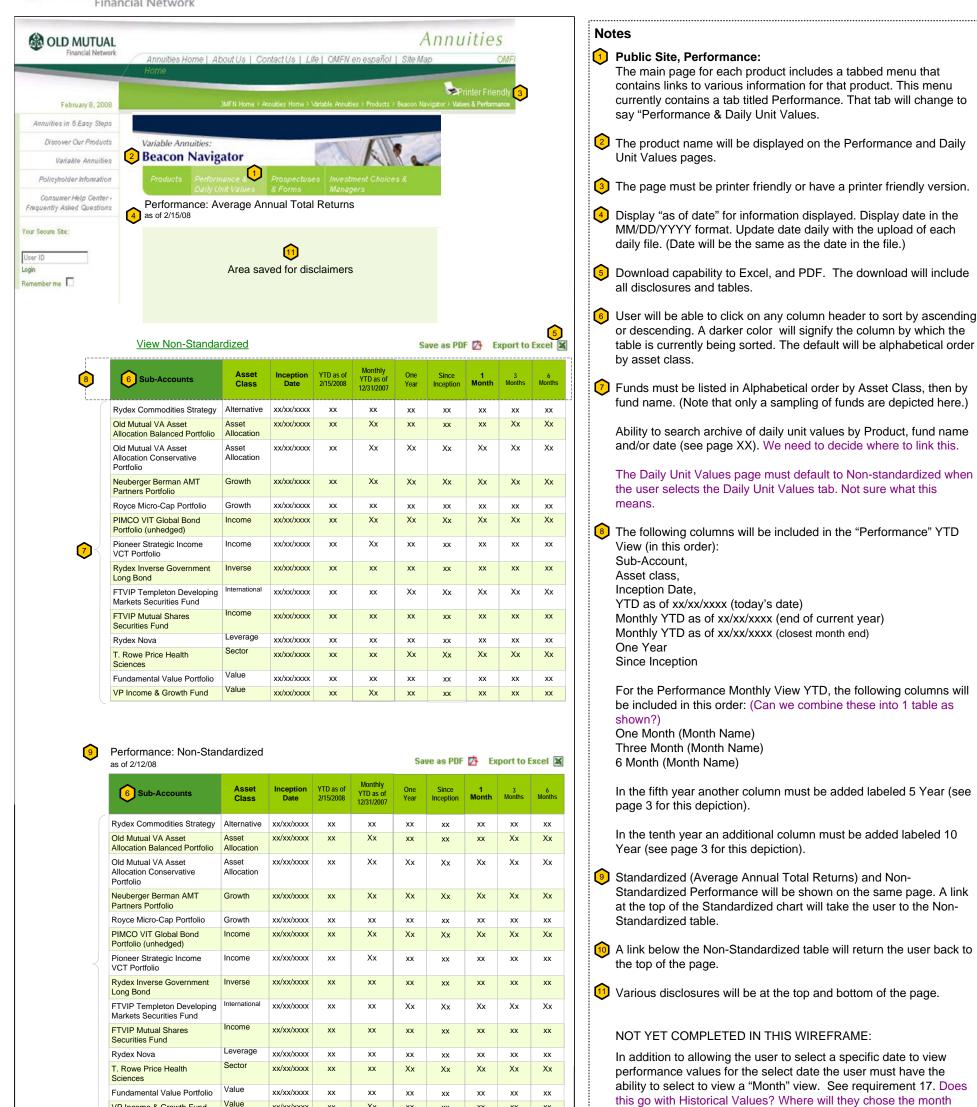
#### v.1.0 2.15.2008

OLD MUTUAL Financial Network		Annuities	Notes
Financial Network	Annukies Home   About US   Contact US   Life   OMFN en español   Sit		The new VA products page lists both VA products. Clicking on View More brings
	/ Home	Printer Friendly	up the main page for each product (see page 2)
February 13, 2008	OMEN Home >	Annuities Home > Variable Annuities	
Annuities in 5 Easy Steps			
Discover Our Products		•	
Variable Annuities	Variable Annuities		
Policyholder Information	Braduater	Annuities in	
onsumer Help Center - ntly Asked Questions	Products:	5 Easy Steps	
Site:	Beacon Advisor With a design so focused on simplicity and transparency, you		
	will be hard pressed to find a variable annuity with fewer and	Business Continuity Plan Disclosure	
	View More	Plan Disclosure -	
me	Beacon Navigator		
	Combining quality asset management with the optional Protection and Enhancement packages available in Beacon Navigator,		
	clients can create a unique variable annuity designed to meet long term investment and protection needs.		
	View More		
	Variable annuity products are insured by OW Financial Life Insurance Company and distributed through Old Mutual Financial Metwork Securities, member FINEA	( ) ( ) ( ) ( ) ( ) ( ) ( ) ( ) ( ) ( )	
	ADLF5646 (12-2006) V06-002		
@2001-2007 Privacy	Statement Legal Information OM Financial Life Insurance Company OM Financial Life of	of New York Insurance Company	
EN Home I I de Indurance I a	Annuities   OMFN en Español   About Us   Contact Us   Site Map   Policyholder Information   Logi	0	
MFN Home   Life Insurance   A	Annuities   OMFN en Español   About Us   Contact Us   Site Map   Policyholder Information.   Logii	n	



### **OLD MUTUAL** Daily Unit and Fund Performance Values Wireframes

9



#### 10 View Average Annual Total Returns

Value

VP Income & Growth Fund

Past performance is no guarantee of tuture results. The return and principal value of an investment will fluctuate so that investor's shares, when redeemed, may be worth more or less than their original cost. Current performance may be lower or higher than the past performance data quoted.

xx/xx/xxxx

XX

Χх

хх

xx

хх

ΧХ

хх

Daily Unit Value information must be accompanied or preceded by current product and fund prospectuses containing detailed information about the contract, investment, limitations and risks. You may access all prospectuses via this website or by contacting your investment professional or us. Read the prospectuses carefully before you invest or send any money.

#### view? Month only applies to performance and details the monthly returns for sub accounts. Where should this be depicted? Where does the link go?

If a model is selected, the underlining funds and their corresponding performance should be listed below the rolled up Model performance. Does a competitor have an example of this? Not sure what to do here. Models are pre-determined and would simply need to be a page view that shows strictly the sub accounts and a weighted average of the returns to show an aggregate return for model. Please supply an example.

Need to link to Historical Values (see page 5) Need to link to other views, too?



## OLD MUTUAL Financial Network Daily Unit and Fund Performance Values Wireframes

	Average Annual Returns as of 02/15/2008					Cumulative Total Returns as of 02/15/2008				
Funds Ass Class		Inception Date	Daily YTDMonthlyas ofYTD as of2/14/20081/31/2008		% Average Annual Total Return	5 Year	10 Year	1 Month	3 Month	6 Month
Rydex Commodities Strategy	Alternative	xx/xx/xxxx	xx	xx	xx	xx	хх	xx	xx	xx
Old Mutual VA Asset Allocation Balanced Portfolio	Asset Allocation	xx/xx/xxxx	хх	Xx	хх	xx	xx	хх	Xx	Хх
Old Mutual VA Asset Allocation Conservative Portfolio	Asset Allocation	xx/xx/xxxx	хх	Xx	Xx	Xx	Xx	Xx	Xx	Xx
Neuberger Berman AMT Partners Portfolio	Growth	xx/xx/xxxx	хх	Xx	Xx	Xx	Xx	Xx	Хх	Хх
Royce Micro-Cap Portfolio	Growth	xx/xx/xxxx	xx	xx	хх	xx	xx	xx	xx	xx
PIMCO VIT Global Bond Portfolio (unhedged)	Income	xx/xx/xxxx	хх	Xx	Xx	Xx	Xx	Xx	Xx	Хх
Pioneer Strategic Income VCT Portfolio	Income	xx/xx/xxxx	хх	Xx	хх	Xx	Xx	хх	xx	xx
Rydex Inverse Government Long Bond	Inverse	xx/xx/xxxx	хх	хх	хх	хх	хх	хх	хх	xx
FTVIP Templeton Developing Markets Securities Fund	International	xx/xx/xxxx	хх	хх	Xx	Xx	Xx	Xx	Хх	Хх
FTVIP Mutual Shares Securities Fund	Income	xx/xx/xxxx	хх	хх	хх	хх	хх	хх	хх	xx
Rydex Nova	Leverage	xx/xx/xxxx	хх	xx	xx	xx	xx	xx	xx	хх
T. Rowe Price Health Sciences	Sector	xx/xx/xxxx	хх	хх	Xx	Xx	Xx	Xx	Xx	Хх
Fundamental Value Portfolio	Value	xx/xx/xxxx	xx	xx	xx	xx	xx	xx	xx	хх
VP Income & Growth Fund	Value	xx/xx/xxxx	xx	Xx	xx	xx	XX	xx	xx	ХХ

#### Notes

Public Site, Performance table:

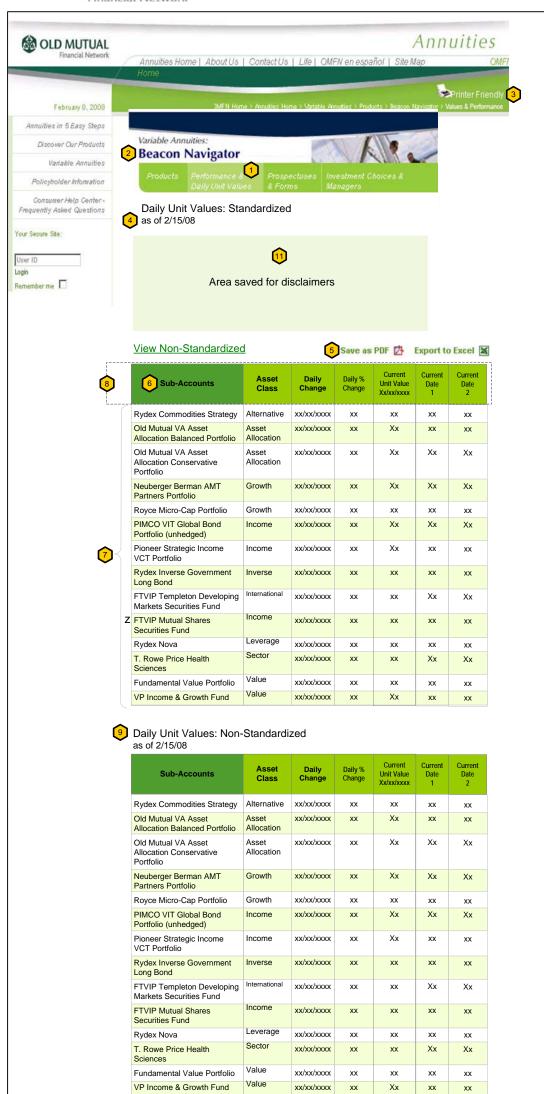
- 1 In the fifth year another column must be added labeled 5 Year.
- 2 In the tenth year an additional column must be added labeled 10 Year.

Note: Only the performance table is shown in this example.





### OLD MUTUAL Financial Network Daily Unit and Fund Performance Values Wireframes



·	Public Site, Daily Unit Values: The main page for each product includes a tabbed menu that contains links to various information for that product. This menu currently contains a tab titled Performance. That tab will change to
2	say "Performance & Daily Unit Values. The product name will be displayed on the Performance and Daily Unit Values pages.
3	The page must be printer friendly or have a printer friendly version
4	Display "as of date" for information displayed. Display date in the MM/DD/YYYY format. Update date daily with the upload of each daily file. (Date will be the same as the date in the file.)
5	Download capability to Excel, and PDF. The download will include all disclosures and tables.
6	User will be able to click on any column header to sort by ascendir or descending. A darker color will signify the column by which the table is currently being sorted. The default will be alphabetical order by asset class.
7	Funds must be listed in Alphabetical order by Asset Class, then by fund name. (Note that only a sampling of funds are depicted here.)
	Ability to search archive of daily unit values by Product, fund name and/or date (see page XX). We need to decide where to link this.
	The Daily Unit Values page must default to Non-standardized whe the user selects the Daily Unit Values tab. Not sure what this means.
8	The following columns will be included in the "Daily Unit Values" table (in this order): Sub-Account, Asset class, Daily % Change Current Unit Value xx/xx/xxxx Current Date 1 Current Date 2
9	Standardized and Non-Standardized Daily Unit Values will be shown on the same page. A link at the top of the Daily Unit Values chart will take the user to the Non-Standardized table.
10	A link below the Non-Standardized table will return the user back to the top of the page.
1	Various disclosures will be at the top and bottom of the page.

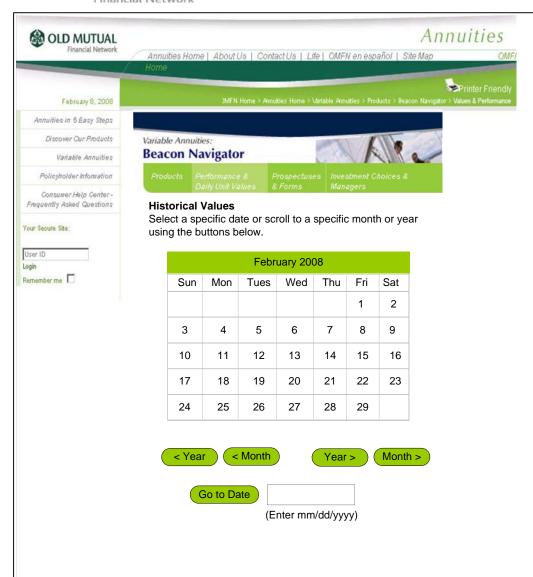


Past performance is no guarantee of future results. The return and principal value of an investment will fluctuate so that investor's shares, when redeemed, may be worth more or less than their original cost. Current performance may be lower or higher than the past performance data quoted.

Daily Unit Value information must be accompanied or preceded by current product and fund prospectuses containing detailed information about the contract, investment, limitations and risks. You may access all prospectuses via this website or by contacting your investment professional or us. Read the prospectuses carefully before you invest or send any money.



### OLD MUTUAL Financial Network Daily Unit and Fund Performance Values Wireframes



#### Notes

Historical Values:

#### Need to add in numbered bullets.

Is the depicted layout/functionality what you had in mind? I need to apply the specs from the BRD. This is the last thing I did today and I know it's not complete...

#### Specs from the BRD:

Ability to search archive of daily unit values by Product, fund name and/or date (see page XX).

a. The calendar must only display dates beginning with February 2007.

b. The date parameter on this page (item 10 above) will change according to the date selected in the calendar.

c. If a fund is selected without specifying a date parameter, data for the previous evaluation date will be presented.

d. If a search is performed prior to downloading the existing report to Excel or PDF the download must only contain the search results.





